

# BADGING







# **CREATING YOUR OWN PERSONALISED TABLEWARE IS EASY WITH 7 SIMPLE STEPS**

#### 1. Initial Enquiry

(Other pantone colours available outside our specified palette. This may however take a little extra time)



#### 4. Fired sample within 7 working days

- We will send the fired sample to you for approval
- This will be a true representation of how your final product will look



### 5. Customer approval of fired sample

- Email confirmation that you are happy with the fired sample
  location of badge





## 2. Visuals - within 2 days

• We'll email an initial graphic design to you to demonstrate how the finished item will look



## 6. Decorators - 15 days

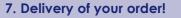
 Our skilled decorators will place your logo on each of your items by hand



#### 3. Customer approval of visual

- We await your confirmation of the visuals sent
- location of badge
- items selected
- size of badge







Contact us now for further information







