


## ALCHEMY® Performance Fine China

Performance . Presentation . Passion



## Contents

A premium tableware collection, Alchemy Performance Fine China is designed for elevated and refined food presentation. Manufactured in the UK, Alchemy offers the perfect balance of design and performance.

The unique Alchemy formula creates one of the strongest ceramics in the world\*, with the optimum level of added alumina and the highest quality fine china clay. Alchemy is a sophisticated collection that is designed to perform.

| Fine Dining          |  | 6  |
|----------------------|--|----|
| Banqueting & Events  |  | 10 |
| Breakfast Al A Carte |  | 14 |
| Brasserie            |  | 18 |
| Afternoon Tea        |  | 22 |
|                      |  |    |

Stoke Showroom No.1 Marlborough Way, Tunstall, Stoke-on-Trent, ST6 5NZ, England

### London Showroom

Business Design Centre, Suite 102, 52 Upper Street, Islington, London, N1 0QH

Madrid Showroom Calle Princesa No 2, 7ta Planta, Puertas 4 y 5, Madrid 28008 España Tel. 910 004 929

Berlin Showroom Churchill Showroom Berlin Rankestr. 8 10789 Berlin



MADE IN ENGLAND

To find out more about our latest collections, please contact us using the details below, or arrange an appointment to visit one of our showrooms:

+44 (0)1782 577566 | info@churchill1795.com | churchill1795.com

f churchill1795 | 🖉 @churchill1795 | 💿 @churchill\_1795



### **Alumina Whiteness**

The unique Alchemy formula, with high levels of fine china clay and added alumina creates a white canvas for versatile food presentation.

### **Performance Materials**

Our unique clay recipe is essential in creating a strong and durable product for the hospitality industry. Our raw materials are selected to deliver the optimum balance of strength and whiteness.



Vitrification & Firing

Alchemy ceramics are fully vitrified, which is essential for the hospitality industry. Through the process of vitrification, the particle structure of our ceramic body becomes strong, dense and watertight.



**Quality & Conformance** 

From the stage of raw materials, throughout the manufacturing process to the final fired piece, Alchemy ceramics are subject to our most enhanced quality checks.



Service & Stock

Alchemy Performance Fine China is subject to our service promise, ensuring our products are available and delivered on time, all around the world.

\*Based on MOR

## Performance Fine China



We blend centuries of experience with cutting edge technology and design innovation to produce one of the strongest ceramic bodies in the world\*.

Alchemy tableware is precisely engineered to perform to the demands of the hospitality environment. Every step in the process is practised and refined, from the sourcing of the raw materials, including the finest china clays, to shape engineering and enhanced quality checks.

\* Based on MOR





### **Alumina Strength**

The high level of added alumina in our Alchemy formula adds strength. The controlled firing temperature ensures vitrification, making Alchemy one of the strongest ceramic tableware bodies in the world\*



### Engineered Shape & Form

Every piece of Alchemy ceramic is engineered with a balance of design and performance, while continuous investment in technology guarantees functionality and consistency.



### Glazing

Alchemy glaze is hard wearing and designed specifically for the hospitality environment through a combination of the glaze recipe, the firing temperature and substrate. Our Eco Glaze is specially formulated to be re-usable, minimising our environmental impact.



### **Design Innovation**

Alchemy is experily designed by our experienced and talented team of ceramic designers and we work with chefs from around the world to ensure we understand and meet the needs of our customers.



### **History & Heritage**

Established in 1795, Churchill have been manufacturing ceramics in Stoke on Trent, England for 225 years, while Alchemy Performance Fine China has been renowned within the hospitality industry for over 20 years.



## **Fine Dining**

Fine dining establishments across the world share the same values, where the quality of the ingredients is key and produce is locally sourced.

Expert chefs take inspiration from their locations and the changing seasons, showcasing the best of their country's harvests in imaginative ways. A focus on quality and local sourcing in the fine dining sector not only transcends global geography, but also food styles. From the most traditional cooking techniques to ambitious modern dining, or classical haute-cuisine, fine dining chefs retain these core values of sourcing local quality ingredients.

By drawing inspiration from the landscape chef's are preserving the culinary identity of their restaurant's local community, while enhancing the experience for their diners.

The Alchemy collection is synonymous with the values of the fine dining sector. The Alchemy clay formula includes some of the world's finest quality clays sourced locally from the UK.





# Contemporary and premium tableware for modern and exclusive settings.

The unique Alchemy formula creates a versatile fresh white canvas, enhancing natural ingredients and allowing for creative freedom. Alchemy is designed for elevated dining and the finest food presentation, in a variety of sophisticated tableware shapes manufactured in a Performance Fine China.

The elegant Balance design offers a contemporary and minimal platform for striking food presentation, while modern Alchemy Abstract features a fresh, geometrical embossment ideal for framing innovative dishes.

Gourmet ingredients, carefully sourced by expert chefs and served up in the finest dining establishments are striking against the timeless white Alchemy tableware collection. By adding strength through the process



| h  | of vitrification and design engineered tableware      |
|----|---|
| d  | shapes, Alchemy Performance Fine China maintains      |
| or | it's premium appearance through years of service, for |
| а  | this reason Alchemy has remained popular with chefs   |
| d  | worldwide for over 20 years.                          |
|    |   |
|    | Featured Designs: Alchemy Abstract, Alchemy White,    |
| d  | Alchemy Plate Towers, Alchemy Balance.                |
| e  |   |
| ıl |   |
|    |   |
|    |   |
| s  |   |
| е  |   |
| е  |   |
| S  |   |
|    |   |

## **Banqueting & Events**

From chic corporate events to elegant wedding breakfasts, the banqueting and events sector brings people together over fine food.

Indulgent communal banquets are the focus of many large scale events, and provide a challenge for hotel chefs and caterers alike. Maintaining high standards of presentation and quality over hundreds of covers requires thorough preparation and planning, as well as the appropriate tools, equipment and tableware.

Chefs catering for large scale banqueting and events bring their individual flare and creativity to bespoke and tailored menus, showcasing the best local ingredients across various event themes and dishes. From traditional sit down meals to feasts designed for sharing, in the events dining sector, where variety and versatility are essential, white Alchemy tableware is the perfect choice.



## **Banqueting & Events**

Versatility is key for the banqueting and events sector, where adaptability is essential to accommodate different themes and colour schemes.

Neutral event spaces can be dressed to suit all manner of celebration, from corporate conferencing to elaborately styled weddings. The same flexibility is essential in banqueting tableware, the Alchemy collection provides the perfect blank canvas for all manner of food styles. The added alumina and quality fine china clays in the Alchemy formula creates a clean white and versatile surface for premium food presentation.

Interest can be added to versatile tabletops with the contemporary but minimalist Alchemy Abstract, a fresh geometrical embossment on the white Performance Fine China body. Alchemy Abstract is a high performing and functional collection, ideal for complementing other ranges in the Alchemy portfolio; the perfect solution for banqueting and events. Designed with functionality in mind, Alchemy shapes feature reinforced impact areas to withstand use during busy service. Stackable and space saving, premium footed pieces with a fully glazed base prevent scratched surfaces when stacked. The comprehensive collection is the ideal tableware for premium events catering, with a variety of shapes all engineered to enhance design and performance.

**Featured Designs:** Alchemy Abstract, Alchemy White, Alchemy Energy.





## **Breakfast Al A Carte**

The most premium and elegant hotel breakfasts are accompanied with crisp tablecloths, polished silverware and fresh white ceramics.

Luxurious hotels start the day off by making a statement with lavish breakfast spreads and locally sourced ingredients, all designed to enhance their guest's overall stay. As travellers seek out more immersive and meaningful experiences, hoteliers are embracing the opportunity to serve up a taste of the local culture through their food and beverage offerings. The finest hotel breakfasts around the world celebrate local culinary traditions, creating a pull for foodie tourists.

From charming boutique hotel breakfasts with a personal touch, to vast establishments catering for conference guests, Alchemy Performance Fine China is a sophisticated yet durable tabletop solution.



## **Breakfast Al A Carte**

offering is it's breakfast, setting guests up for the day with a satisfying and quality breakfast experience.

The Alchemy Performance Fine China collection offers the perfect elegant tabletop solution for all manner of breakfast cuisines and ingredients, from the classic continental to more adventurous global dishes. Alchemy White and Abstract feature timeless rimmed shapes, while Alchemy Balance offers contemporary coupes and bowls, ideal for modern fusion dishes.

The timeless sophistication of Alchemy Performance Fine China is the ideal tableware solution for luxurious breakfast offerings, in a fresh white ceramic colour created by the finest china clays and added alumina. The versatility of the collection means it is perfectly suited for working cross-functionally in various areas of the hotel, including evening fine dining or a morning breakfast



# One of the most important and defining areas of a hotel's service

| S | Alchemy's adaptability to all manner of food service     |
|---|--|
| f | areas is of particular importance when functionality and |
| С | space saving back of house is key.                       |
| у |  |
| , | Designed for style and strength, the Alchemy             |
| s | Performance Fine China is fully vitrified, meaning       |
|   | through a combination of the unique clay formula and     |
|   | carefully controlled firing environment, Alchemy is one  |
| е | of the strongest ceramic bodies in the world*.           |
| s |  |
| r | Featured Designs: Alchemy Sequel, Alchemy Balance,       |
| е | Alchemy Abstract, Alchemy Plate Towers, Alchemy          |
| r | Moonstone, Alchemy Cook & Serve.                         |
| , |  |
|   |  |
|   |  |

## Brasserie

Quality cuisine is served up on classic white tableware in relaxed and atmospheric all day dining settings.

Laid back but traditional all day restaurants serve up modern classics made with quality, locally sourced ingredients. Enhanced with culinary storytelling, brasserie style restaurants serve up a taste of local culture through age-old cooking techniques or contemporary takes on native dishes.

Dating back to the 1800's, the popularity of informal brasserie style dining, serving high quality dishes, has spread internationally to become a staple of the global dining experience. Serving casual but perfectly prepared meals from breakfast until late in the evening, brasseries are a timeless way to dine, often alongside crisp tablecloths, fine wine and clean white tableware. Brasseries are famed for bustling and lively atmospheres and Alchemy is the most durable tableware choice to withstand the rigours of a busy brasserie kitchen.





## Brasserie

From classic French to contemporary international cuisine, the popularity of all day dining in brasserie-style restaurants continues.

While the timeless Alchemy White shapes create a traditional look, in all day dining restaurants chefs explore shape innovation with their tableware, adding interest to classic dishes. The modular Alchemy Energy squares and rectangles offer striking presentation pieces, while organic Moonstone and simplistic Balance are softer alternatives to the classic rimmed round.

The white Alchemy Performance Fine China maintains a classical and refined appearance while being engineered to last in the busiest of hospitality environments. The Alchemy clay formula is composed of the highest

quality components, including fine china clays and added alumina to enhance both strength and whiteness. All shapes in the Alchemy collection are designed to function and perform back of house, making Alchemy the perfect tableware for a busy brasserie.

Featured Designs: Alchemy Balance, Alchemy Energy, Alchemy White





## Afternoon Tea

The popularity of this indulgent British tradition has spread to the restaurants and lobbies of hotels internationally.

A quintessentially British meal, afternoon tea is now enjoyed globally as a luxurious indulgence, often in the world's finest 5 star hotels and restaurants. Traditionally the custom includes delicate sweets served alongside savoury bites, the finest tea leaf blends and chilled flutes of champagne. While more contemporary innovations in afternoon tea offerings include plant-based dishes and international fusions.

Afternoon tea has evolved from its humble beginnings as a light bite intended to fill the gap between lunch and dinner to an extravagant indulgence enjoyed in opulent surroundings. A variety of afternoon tea offerings are available across the world's finest hotels.





### A British tradition dating back to 1840, afternoon tea has become synonymous with luxury and decadence.

The Alchemy collection includes contemporary and The Alchemy collection perfectly complements traditional plate stands, ideal statement pieces for a afternoon tea, as a British made fine china in a fresh tiered display of afternoon tea small bites. Alternatively, white colour tone, Alchemy radiates sophistication modern Signature Tiles are perfectly flat platforms without compromising on the performance required by for presenting cakes, desserts and petit fours, and are professional tableware. available in a variety of shapes and colours, including a classic rose chintz pattern. Featured Designs: Alchemy Plate Towers, Alchemy

Completing the solution are elegant and durable beverageware pieces in Alchemy White and Sequel or modern Alchemy Abstract, which has a fresh geometrical embossment. All fully vitrified and finished in a high quality glaze, Alchemy beverage is engineered to look good for longer.

Sequel, Alchemy Abstract, Alchemy Signature Tiles, Alchemy White.

# Abstract

### Contemporary Elegance

Designed for contemporary dining settings, Alchemy Abstract features a fresh geometrical embossment on white vitrified performance fine china. Modern and minimal, the versatile . Abstract design complements other ranges within the Alchemy portfolio, including the simplistic and comprehensive White collection.







PLATE GF APRDUP111 30cm 11¾" CTN QTY 12 @





49.5cl 17oz CTN QTY 12 🕏

SHALLOW OBLONG TRAY APRD305T1 30 x 14.5cm 11% x 5%" CTN QTY 6

 $\star$  (YEAR  $\star$   $\star$   $\star$ 







SERVICE PLATE APRDUS131 33cm 13" CTN QTY 6

CTN QTY 12 3cm 9"

CTN QTY 12 ♥

PLATE GF APRDUP111 30cm 11¾" CTN QTY 12 🏵

NEW





PLATE APRDUP101 25.4cm 10" CTN QTY 12

PLATE GF APRDUP581 26.8cm 10% CTN QTY 12 \*





GF APRDUP651 16.2cm 6½<sup>a</sup> CTN QTY 12 €

GF APRDUPRB1 30.5cm 12" 79.7cl 28oz CTN QTY 12 🕏

NEW



SHALLOW OBLONG TRAY APRD265T1 26.5 x 13cm 10½ x ½" CTN QTY 6



50 x 14.5cm 11¼ x 5¾″ H: 2.5cm CTN QTY 6

GF Items with a fully glazed foot

## Abstract

# NEW





DEEP OBLONG TRAY APRDDT261 26.3 x 13cm 10<sup>3</sup>/<sub>2</sub> x <sup>1/2</sup> H : 2.5cm

STACKING CUP APRDUSC71 20.6cl 7oz H: 6.6cm Dia: 8cm CTN QTY 12 😒



CUP APRDUTC81 22cl 8oz H: 6cm Dia: 10cm CTN QTY 12



SAUCER APRDUCS61 15.3cm 6\* CTN QTY 12 © (Fits APRDUSC71, APRDUTC81, & APRDUUCB1)





STACKING ESPRESSO CUP APRDUSC31 8.5cl 3oz H: 5.5cm Dia: 6.5cm CTN QTY 12

ESPRESSO CUP APRDU3 1 8.5cl 3oz H: 5.5cm Dia: 6.5cm CTN QTY 24

X X X X



APRDUUG51 13.8cl 5oz H: 6.5cm CTN QTY 6

OPEN SUGAR BOWL APRDUOSB1 22cl 8oz H: 6.5cm Dia: 8.5cm CTN QTY 6



CONSOMMÉ BOWL UNHANDLED APRDUUCB1 28.4cl 10oz H: 5.5cm Dia: 10cm CTN QTY 12



Covered by Churchill 5 Year Edge Chip Warranty





COFFEE SAUCER APRDUS5 1 12.8cm 5" CTN QTY 24 (Fits APR ASC31, APR AEC31)



TEAPOT APRDUE161 42cl 15az H: 9.8cm CTN QTV 6 APR ALL61 CTN QTV 6

GF Items with a fully g

A L C H E M Y  $^{\circledast}$  performance fine china

# Abstract Feature Pieces

### Contemporary Elegance

Alchemy Abstract Feature Pieces showcase a striking and contemporary linear embossment on white vitrified performance fine china. These stylish shapes are the perfect statement items for premium food presentation, complementing existing Alchemy ranges such as Alchemy Abstract and White.







COUPE PLATE GF APRDAF581 27.2cm 10%\* CTN QTY 6







COUPE BOWL APRDAF101 27.1cm 10%" CTN QTY 6



COUPE BOWL GF APRDAF8 1 21cm 8¼<sup>a</sup> CTN QTY 6

GF Items with a fully glazed foot

## White Simply Appealing

Premium and timeless Alchemy White has been designed with versatility and functionality in mind. Simply appealing, this fresh white performance fine china collection features a comprehensive solution for events catering and hotel dining.



SERVICE PLATE APR AS131 33cm 13" CTN QTY 6 😒

ROUND PASTA BOWL APR ARPB1 30.5cm 12\* 79.7cl 28oz CTN QTY 12

APR AS131 33cm 13" CTN QTY 6 💿

PLATE GF APR AP101 25.4cm 10" CTN QTY 12 🕏

RIMMED SOUP BOWL GF APR AB9 1 24.5cm 9¾" 49.5cl 17oz CTN QTY 12



APR AP131 33cm 13" CTN QTY 6

PLATE GF APR AP9 1 23cm 9" CTN QTY 12 €

RIMMED OVAL DISH GF APR A0131 33cm 13" CTN QTY 6

RIMMED OVAL DISH GF APRA0111 28cm 11" CTN QTY 6





STACKING TEACUP APR ASC71 20.6cl 7oz H: 6.6cm Dia: 8cm CTN QTY 24





Covered by Churchill 5 Year Edge Chip Warranty



# White



APR ACC81 22cl 8oz Dia: 10cm CTN QTY 24 😒



APR AT361 1lt 36oz H: 13cm H: 13cm CTN QTY 6 REPLACEMENT LID APR ATL31 CTN QTY 6 (Fits APR AT361)



APR ACSB1 22cl 8oz H: 7.5cm Dia: 10.5cm ctn qty 6 REPLACEMENT LID APR ALS 1



SALT APRAS 1 6cm 2¼"

PEPPER APR AP 1 6cm 2¼"



GF APR AS6 1 15.3cm 6" CTN QTY 24 🕏 (Fits APR ASC6 1, APR ASC71, APR AEC71, APR ATC81, APR ACC 1 & APR ACC81)



APR AT251 71cl 25oz H: 10.5cm CTN QTY 6 REPLACEMENT LID APR ATL21 CTN QTY 6 (Fits APR AT251)



APR AB121 34cl 12oz H: 8.5cm Dia: 18cm



GF APR ACS61 15.3cm 6" APR ACS61 15.3cm 6" CTN QTY 24 (Fits APR ASC6 1, APR ASC71, APR AEC71, APR ATC81, APR ACC 1 & APR ACC81)



APR AT151 42.6cl 15oz H: 9cm CTN QTY 6 REPLACEMENT LID APR ATL11 CTN QTY 6 (Fits APR AT151)



APR AB5 1 14.2cl 5oz H: 6cm Dia: 13.5cm





APR ASC31 8.3cl 3oz Dia: 6cm CTN QTY 24 🔹



APR AC361 1lt 36oz H:17cm H:17cm CTN QTY 6 REPLACEMENT LID APR ACL11 CTN QTY 6 (Fits APR AC361)



CONSOMMÉ BOWL APR AUCB1 28.4cl 10oz H: 5.5cm Dia: 10cm CTN QTY 24 😂





APRAEC31 8.5cl 3oz H: 5.5cm Dia: 6.5cm CTN QTY 24

GF APR AS5 1 12.8cm 5" CTN QTY 24 € (Fits APR ASC31, APR AEC31)



APR AC181 51.1cl 18oz H: 11cm H: 11cm CTN QTY 6 REPLACEMENT LID APR ACL 1 CTN QTY 6 (Fits APR AC181)



APR AJ101 28cl 10oz



Consommé Bowl Handled APR AHCB1 28.4cl 10oz H: 5.5cm Dia: 10cm CTN QTY 24

Consommé stand Saucer APR AS6 1 15.3cm 6" CTN QTY 24



EGG CUP APR AEC 1 7cl 2oz H: 4.5cm Dia: 4.5cm



BUD VASE APR ABV 1 12.5cm 47/8"







APR AM101 28.4cl 10oz Dia: 8cm CTN QTY 24 🔹



APR AM 1 28cl 10oz H: 10.5cm Dia: 8cm



APR AJ5 1 13.8cl 5oz



APR ASSH1 11.3 x 7.3cm



OPEN SUGAR BOWL APR AOSB1 22cl 8oz H: 6.5cm Dia: 8.5cm CTN QTY 6



APR ABP 1 10.2cm 4"



Balance Simply Gourmet

Alchemy Balance provides a perfect minimal platform for elevated food presentation. The premium white colour of the Alchemy performance fine china body and the simplistic Balance shapes create a fresh, blank canvas for all manner of cuisines.







COUPE BOWL APRBAC141 38.5 x 8.8cm 15¼" x 3½" 500cl 175oz COUPE BOWL GF APRBAC101 26.5cm 10½\* CTN QTY 6 €





SMALL RECTANGULAR TRAY APRBART61 17 x 10cm 6%\* x 37% CTN QTY 6

APRBAFSB1 34cl 12oz H: 10.5cm Dia: 15cm





RICE BOWL APRBARB91 25.6cl 9oz H: 6.5cm Dia: 11cm RICE BOWL APRBARB41 12.5cl 40z H: 5cm Dia: 9cm







GF APRBAC9 1 23cm 9" CTN QTY 6 🕏



COUPE BOWL APRBAC8 1 20.3cm 8" CTN QTY 6



COUPE PLATE **GF** APRBAC6 1 16.5cm 6½" CTN QTY 6



RECTANGULAR TRAY APRBART 1 30 x 14.5cm 11¾" x 5¾" CTN QTY 6



APR ABP 1 10.2cm 4"



APRBAR161 44cl 16oz H: 7.5cm Dia: 14cm

OVAL PLATE CF APRSMP131 26.5 x 35.5cm 10½\* x 13<sup>7</sup>/<sub>8</sub> CTN QTY 6

## Moonstone Soft and Organic

Add style and creativity to the tabletop with a beautiful range of bowls and plates inspired by the soft, organic curves of nature. Moonstone offers great flexibility and works across many different types of cuisine.







BOWL APRSMB401 24.6 x 18.2cm 9¾" x 7¼" 112.4cl 40oz

BOWL APRSMB301 20.3 x 15.7cm 7/# x 6/# 85.2cl 30oz CTN QTY 6



OVAL PLATE CF APRSMP131 26.5 x 35.5cm 101/2" x 137/2" CTN QTY 6

OVAL PLATE APRSMP111 21.5 x 28.8cm 8<sup>1/4</sup> x 11<sup>1/4</sup> CTN QTY 6

### Complementary Items \*





ACACIA WOOD Large Board ZCAWLMBD1 20 x 29cm 7% x 11% CTN QTY 4

ACACIA WOOD MEDIUM BOARD ZCAWMBD1 15 x 29cm 57% x 11% CTN QTY 4



ACACIA WOOD BOWL ZCAWSMBL1 14 x 13.5 x 7cm 5½" x 5¼" x 2% 30cl 10.5oz

\* Wood items made in Thailand







GF Items with a fully glazed foot



GF APR ASDP1 28cm 11" CTN QTY 6





GF APR ASHB1 26.5cm 101/2 - 26.5cm 10% 119cl 42oz CTN QTY 4

GF APR AE131 33 x 23cm

55 x 23c 13" x 9" CTN QTY 6

GF APR ASP91 23.3cm 9"

GF APR ASPB1 25.4cm 10" 71cl 25oz

GF APR ASLB1 20.3cm 8" 56.8cl 20oz CTN QTY 6

GF APR ASSP1 17.7cm 7"

CTN QTY 6



GF APR ASP51 13.2cm 5¼"



14.2cm 5½\* 28.4cl 10oz CTN QTY 6 GF APR ASSB1 14.2cm 51/2



APR AT161 45cl 16oz H: 7.3cm Dia: 12cm CTN QTY 12

APR AT121 31.2cl 11oz H: 6.7cm Dia: 10.5cm CTN QTY 12





ESPRESSO CUP APR C3 1 8.5cl 3oz H: 4.3cm Dia: 7cm CTN QTY 6 😂

COUPE ESPRESSO SAUCER APR CS5 1 12.5cm 5" CTN QTY 12 (Fits APR C3 1)






APR JG101 28cl 10oz

APR JUG51 13.8cl 5oz


Sequel Timeless Elegance

An elegant beverage range to add a sophisticated touch to the tabletop. In premium white performance fine china, Sequel is designed to complement the Alchemy and Ambience


















GF APR ASTB1 10.2cm 4" 6cl 2oz CTN QTY 12

Energy Urban Chic

This stylish collection of contemporary, square and rectangular shaped plates and bowls is designed to integrate with the Alchemy White range. With chic elegance and the clean whiteness of fine china, it offers many exciting possibilities to enhance food presentation.







APR ATC81 22cl 8oz H: 6cm Dia: 10cm CTN QTY 24 🔮



APR TE161 42cl 15oz H: 9.8cm CTN QTY 6 REPLACEMENT LID **APR AL161** CTN QTY 6



APR JUG21 7.1cl 2oz H: 3.5cm CTN QTY 6



COUPE TEA SAUCER APR ACS61 15.3cm 6" CTN QTY 24 © (Fits APR AT161, APR AT121 & APR ATC81)



COFFEE POT APR CP211 59cl 21oz H: 13.5cm CTN QTY 6 REPLACEMENT LID **APR AL211** CTN QTY 6



APR CSB21 20cl 7oz H: 8.5cm CTN QTY 6 REPLACEMENT LID APR CSBL1



Covered by Churchill 5 Year Edge Chip Warranty







THREE TIER PLATE TOWER\* APRAFPT31 Top Plate: 16.2cm 6" Middle Plate: 21.7cm 8" Bottom Plate: 28cm 11" Height: 33cm 13"



APRAFPT21 Top Plate: 21.7cm 8" Bottom Plate: 28cm 11" Height: 22cm 8½"



**PLATE TOWER\*** APRBAPT21 Top Plate: 30 x 14.5cm 1134" x 534" Bottom Plate: 56 x 15.3cm 22" x 6" Height: 22cm 8½"



SMALL RECTANGULAR PLATE TOWER\* APRBAPT61 Top Plate: 17 x 10cm 634" x 37/8 Bottom Plate: 30 x 14.5cm 1134" x 534" Height: 22cm 8½"

Plate Towers

Delectable Displays

Our Alchemy Plate Towers have been designed to provide the ultimate presentation for an array of shared dining experiences. Use for traditional Afternoon Tea, unique cheese board presentation or as a premium tapas centrepiece, these plate towers add interest to any tabletop.







\* Not suitable for dishwasher use



SIGNATURE TILE 26.5 x 17cm 10%" x 6%" CTN QTY 4

GREY MARBLE TILE MGY ATE 1 26.5 x 17cm -50.5 X 17ch 10%" x 6%" CTN QTY 4





GREY MARBLE RECTANGULAR TILE MGY RST 1 37.6 x 14cm (Fits Wooden Boards ZCAWWBDD1 and ZCAWLWSB1) PRAGUE ROSE CHINTZ RECTANGULAR TILE RCP RST 1 37.6 x 14cm (Fits Wooden Boards ZCAWWBDD1 and ZCAWLWSB1)

Complementary Items \*





ZCAWLWSB1 41 x 16.5cm 16½" x 6½"

(Compatible with: APR RST 1, MGY RST 1, RCP RST 1, RKTBRST 1 and

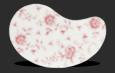
ZCAWWBDD1 40 x 16.5cm (Compatible with: APR RST 1, MGY RST 1, RCP RST 1, RKTBRST 1 and RKBQRST 1)

RKBORST 1)


Signature Tiles Premium Creations

Create a signature style with our contemporary rectangular and organic tiles. Available in premium white and striking colour designs, perfect for canapes, starters, desserts and sharing plates.






CHINTZ TILE RCC ATE 1 26.5 x 17cm



TOPAZ BLUE RECTANGULAR TILE RKTBRST 1 37.6 x 14cm

57.6 x 14cm 14¾" x 5½'' CTN QTY 4 (Eite 14

(Fits Wooden Boards ZCAWWBDD1 and ZCAWLWSB1)



RECTANGULAR TILE
APR RST 1 37.6 x 14cm 
 143/1\*x 5½"

 143/4\*x 5½"

 CTN QTY 4

 (Fits Wooden Boards ZCAWWBDD1 and ZCAWLWSB1)



QUARTZ BLACK RECTANGULAR TILE **RKBQRST 1** 37.6 x 14cm

(Fits Wooden Boards ZCAWWBDD1 and ZCAWLWSB1)

\* Wood items made in Thailand





GF APRCAO101 25.8cm 10" 42.6cl 15oz

APRCARD61 14.5cm 53/4"



N°3 RAMEKIN APRCAR6 1 17cl 60z

Dia: 8cm

28.4cl 10oz CTN QTY 12



20.6cl 7oz

APRCAOD61 16.2cm 61/2"

N°2 RAMEKIN APRCAR4 1 12.5cl 40z



APRCARD71 17cm 6% 41.2cl 15oz

APRCAR2 1 5.5cl 2oz



AS131 33cm 13" CTN QTY 6 😌







CTN QTY 6 ®

GF A08 1 20.3cm 8" CTN QTY 12 \*





ASC71 20.6cl 7oz CTN QTY 24

COUPE TEA SAUCER ACS61 15.3cm 6" CTN QTY 24

Bands

Understated Elegance

Understated elegance is the charm of Mono, with a minimalist black line making a striking contrast to the white body of Alchemy performance fine china, creating a modern and contemporary feel. Gold and Platinum lines are available to order across the whole Alchemy range, adding an extra dash of luxury and style.



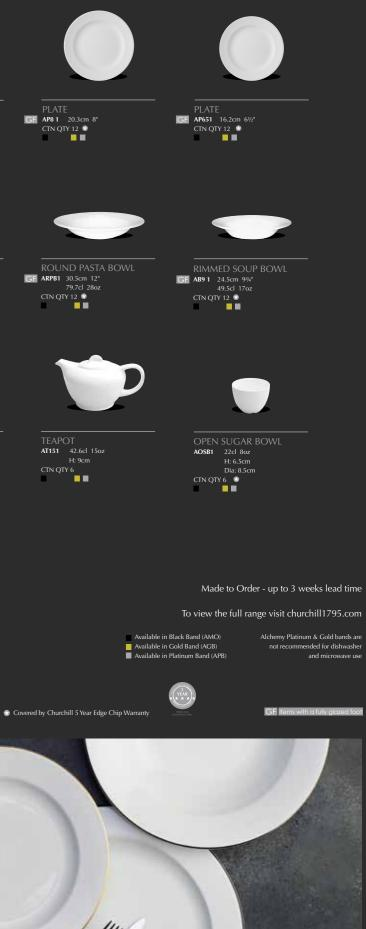


### Striking & Contemporary

Designed by leading British designer Sebastian Conran, the clean, simple lines and shapes of Alchemy Cook & Serve represent a striking and contemporary alternative to traditional cookware. Designed to bring state-of-the-art style to any kitchen or restaurant environment, with ramekins, oval and round dishes offering great flexibility of use.

GF Items with a fully glazed foot





## Features & Benefits





### ALUMINA STRENGTH

The high level of added alumina in our Alchemy formula adds strength. The controlled firing temperature ensures vitrification, making Alchemy one of the strongest ceramic tableware bodies in the world\*



### ALUMINA WHITENESS

The unique Alchemy formula, with high levels of fine china clay and added alumina creates a fresh white canvas for versatile food presentation.



### BRITISH STANDARD EUROPEAN APPROVED

We test the vitrification of our products everyday, both in the kilns during firing and in our laboratory when the manufacturing process is complete.



### BRITISH STANDARD

We test dishwasher durability to British Hospitality Standard BS 12875. In service testing has demonstrated that under hospitality use, this is the equal to 5000 dishwasher cycles.



### FULLY GLAZED BASE

Although glazing the feet of our ceramics adds complexity it increases functional benefits to the customer. Foot glazing requires 'pin firing'. This prevents scratching to tables and plates when stacked.



### STACKABLE

The technology used to form our products ensures consistency in size and weight allowing pieces to be stacked back of house using less space and reducing breakages.



### SUPERIOR GLAZE FINISH

Our glaze is hard wearing and designed specifically for the hospitality environment. Sprayed glaze creates a smoother and more consistent finish.



### DURABLE AND VITRIFIED

Breakages in ceramics are generally related to porosity or how much water a piece can absorb. Water absorption weakens the chemical structure affecting its durability over time. Through the process of vitrification, the particle structure of our ceramic body becomes strong, dense and watertight.



### ECO GLAZE

Our glazing system is carefully formulated to allow oversprayed glaze to be collected, go through a lengthy cleaning process and then be reused, minimising our impact on the environment.



### 5 YEAR EDGE CHIP WARRANTY

Covered by our 5 Year Edge Chip Warranty. 🕏 Denotes items covered by the warranty



### MICROWAVE SAFE



DISHWASHER SAFE



MADE IN ENGLAND

\*Based on MOR





churchill1795.com f Churchill1795 y @churchill1795 © @Churchill\_1795

Tel: +44 (0) 1782 577 566 Fax: +44 (0) 1782 524 355 email: info@churchill1795.com

HEAD OFFICE & STOKE SHOWROOM No. 1 Marlborough Way Tunstall Stoke-on-Trent ST6 5NZ BERLIN SHOWROOM Rankestraße 8 10789 Berlin Germany

LONDON SHOWROOM Business Design Centre Suite 102 52 Upper Street Islington London N1 0QH MADRID SHOWROOM Calle Princesa No 2 7ta Planta Puertas 4 y 5 Madrid 28008 España Tel: 910 004 929

Alchemy is a registered trademark of Churchill China PLC.



In the printing of this brochure, every effort has been made to ensure perfect reproduction of product colours, but due to printing limitations, they may not be an exact match to the actual product.